# Caravels 1910-1936

In 1910 the unpopular 'dock' type stamps were superseded by the ship design. It portrays, in an oval, a 17th century caravel in full sail. A ship is incorporated in the arms granted to the Bermuda Company in 1617 and it commemorates the wrecking in 1609 of the "Sea Venture" carrying Sir George Somers after whom the islands were then named.

The production by De La Rue was carried out by the Master and Printing plates method. From a master die, complete, but without value, a MASTER PLATE was produced comprising 120 subjects in ten rows of 12. From this plate, by the electrolyte process a PRINTING PLATE was produced for each of the nine values using the whole plate for the ¼d, ½d, 1d and 2 ½d values and the left vertical half of the master plate (60 subjects for the remaining values – 2d, 3d, 4d, 6d and 1s. Any imperfections in the master plate must automatically be transferred to the printing plates. Fresh reentries were made to subjects 10 and 77 and on the half sheets position 4 and the reentry on 77 is not shown as in is on the half sheet not used in the printing process. In addition 5 retouches to the master plates were made to subjects 11, 80, 96, 112 and 118 – of these 11, 80, 96 and 118, being in the left half of the plate, appear as Nos 5, 38, 48 and 58 respectively on the 60 subject plates. Further to the master plate imperfections, each printing plate developed its own faults – some being rectified, some not. In all 12 printing plates were made from the master plate ¼d x 2, ½d x 1, 1d x 3 and one each for the 2d, 2 ½d, 3d, 4d, 6d and 1s. The fourth plate for the 1d, and the second plate for the 2 ½d were made from a re-engraved die with value included, apparently by strengthening the lines of an impression of the original roller or transfer die.

The stamps printed until 1922 had a watermark multiple crown CA and the late ones with a multiple script CA. The paper was wetted for better adherence of the inks until about the 1930s so the Script printings can be separated into wet or dry printings - the wet paper shrunk slightly as it dried therefore wet printings (18.5mm x 22.5mm) are slightly small then stamps printed on dry (18.8mm x 22.7mm) paper.

Most of the records show despatch dates, it is known that the printing runs were often split and sent on separate ships in case of loss or damage but the printing information has been lost. I have assumed that if the despatch date is within approx 3 months that these are one printing.

These frames will show the printings of the stamps of both watermarks, copies of the master plate flaws with enlargements, usages and copies of the values in quarter sheet formats for the different plates

1

# Design

### **TRANSITION**


King Edward VII died on 6 May 1910 and a new design was already in process to replace the Dock Issue with the caravel stamps used during the reign of King George V. The ½d caravel was issued on 4 June 1910.



Essays produced for the design of the King George V low value definitives that would replace the Dock Issue. No 1. with the frame from the Dock issue and the new vignette. No 2. showing the final design used for the new stamps.



Master Plate Proof Dated 2/2/1910 on reverse



Essays produced for the design of the King George V low value definitives that would replace the Dock Issue. No 1. with the frame from the Dock issue and the new vignette. No 2. showing the final design used for the new stamps.

There are numerous flaw and scratches that developed over the life of the caravels issue, these flaws allow the position to be determined on all 1d stamps and many of the stamps on the other values.



Pos 42 Master Plate Flaw



Pos 81 Master Plate Flaw



Pos 75 Scratch



Pos 4 Fresh Entry





Pos 55 Flaw



Pos 21 Flaw - thick paper



Pos 42 Flaw - medium paper



Pos 39 Retouch



Pos 7 Retouch

The stamps were circulated to UPU members in strips of 3





Pos 37 - 39 Pos 38 Master Plate Retouch



Pos 37 - 39 Pos 38 Master Plate Retouch

# **Specimen**









### Watermark: Mult Crown and Script CA












### **Master Plate retouches**

The master die was used to produce a master plate with 120 subjects, Plates for the different values were produced using an electrotype process. Complete plates were produced for value of 1/4d, 1/2d, 1d and 21/12d. Plates using only the left side for 60 subjects were produced for the 2d, 3d, 4d and 1/2d values. The 11/2d stamp was seperately engraved later.

1	2	3	4	5	6	7	8	9	10	11	12
13	14	15	16	17	18	19	20	21	22	23	24
25	26	27	28	29	30	31	32	33	34	35	36
37	38	39	40	41	42	43	44	45	46	47	48
49	50	51	52	53	54	55	56	57	58	59	60
61	62	63	64	65	66	67	68	69	70	71	72
73	74	75	76	77	78	79	80	81	82	83	84
85	86	87	88	89	90	91	92	93	94	95	96
97	98	99	100	101	102	103	104	105	106	107	108
109	110	111	112	113	114	115	116	117	118	119	120

Three types of varieties occur on the master plates:

- a) Fresh entries, used instead of re-enteries as a new subject was rolled onto the plate. (orange)
- b) Master plate retouches (yellow)
- c) Master plate flaws (blue)





Fresh entry on stamp 10 (stamp 4 on plates of 60)




Fresh entry on stamp 77

# **Master Plate retouches**

Master plate retouches are found on Nos 11 (5), 80 (38), 96 (48), 112 and 118 (58).

Master plate flaws are found on 47 stamps from the sheets of 120 and 28 stamps of the sheet of 60; however the majority of these are minute dots and although useful for plating they are of minor importance.

Stamp 11, retouch to





Stamp 80, retouch to



Stamp 96, retouch







Stamp 118, retouch

Two printing plates were made for this value, both from the master plate printed in sheets of 240. The first, from which only one printing was made, quickly wore out and two states of the plate maybe found, the second extremely worn in many areas, probably due to faulty hardening of the plate. In Plate 1, the master plate weakness in the outer frame line of the value tablet at bottom left has been retouched, but in Plate 2 the fault has been ignored.

### Plate I





Brown 13 Mar 1911 231,720

### Plate II



Outer frame line of the value tablet is weaker on plate II



Brown 23 Apr 1913 479,640





Plate I, dark brown shade. Many of the stamps in the frame show extreme wear as shown in the picture on the right. It is believed that the plate wasn't correctly hardened as it quickly showed wear.

### Perf error



Double perf, second through the middle of the stamp

Only example recorded

While there are was only one printing on both plate I and II on this watermark paper shades exist from brown to dark brown for both plates.

Two printing plates were made for this value, both from the master plate. The first, from which only one printing was made, quickly wore out and two states of the plate maybe found, the second extremely worn in many areas, probably due to faulty hardening of the plate. In Plate 1, the master plate weakness in the outer frame line of the value tablet at bottom left has been retouched, but in Plate 2 the fault has been ignored. Stock of 231,720 received 13th March 1911 – issued 26th March 1911.


PLATE 1 – 26th March, 1911

### PERF 14

### STATE 1 – TOP LEFT QUARTER OF SHEET

Master plate fresh entry on stamp No. 77 and master plate retouch to stamp No. 112 occur on this portion of the sheet

1 2 3 4 5 6



There are no printing plate retouches on this portion of the sheet.

# Continued

# PLATE 1 – 26th March, 1911

### PERF 14

# STATE 1 – TOP RIGHT QUARTER OF SHEET

This portion of the sheet contains the master plate fresh entry on stamp No 10 and the master plate retouch to stamp No. 11

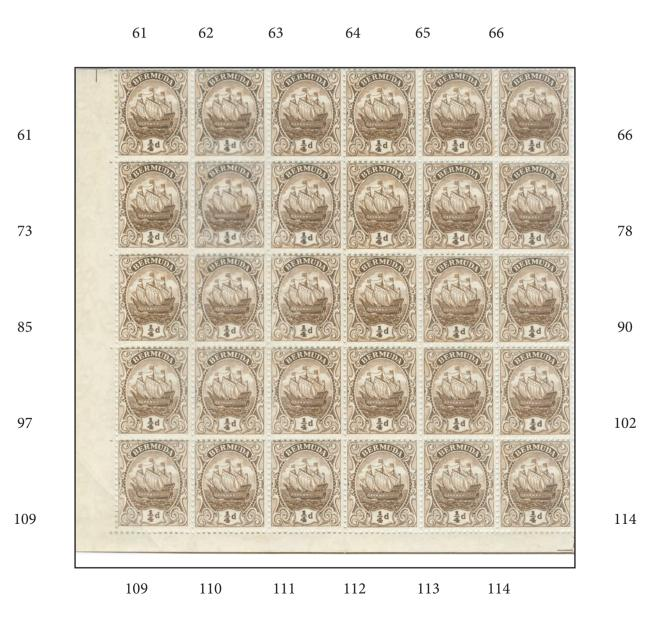
4d ( GOTHIND) GERMOD OTHER DE SHAMOO 

# PLATE 1 – 26th March, 1911

### PERF 14

# STATE 1 – BOTTOM LEFT QUARTER OF SHEET

Master plate fresh entry on stamp No. 77 and master plate retouch to stamp No. 112 occur on this portion of the sheet



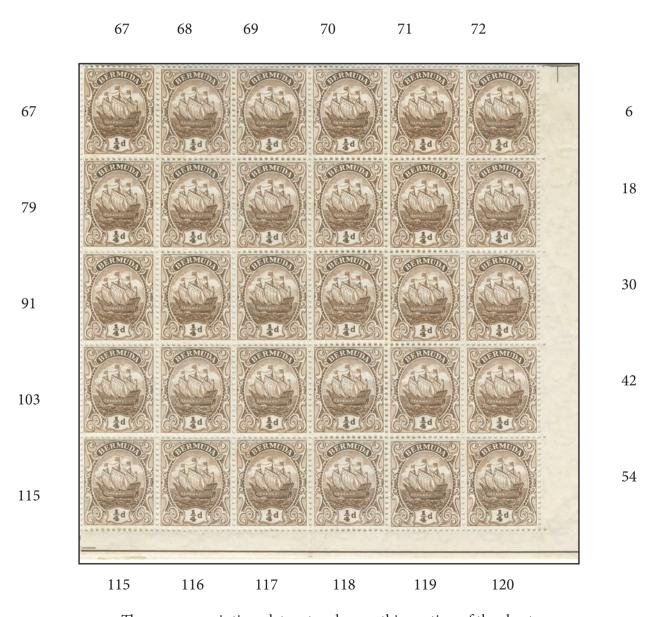
There are no printing plate retouches on this portion of the sheet.

# PLATE 1 – 26th March, 1911

### PERF 14

# STATE 1 – BOTTOM RIGHT QUARTER OF SHEET

On this portion of the sheet Master plate retouches are visible on stamps No. 80, 96 and 118



There are no printing plate retouches on this portion of the sheet.

# **One Farthing**

### Watermark: Mult Crown and Script CA

A total of 341,040 stamps were printed on the Script CA paper in 8 printings

Printings from March 1928 to November 1932 are more reddish and often appear blurry.

The final two printings in 1934 and 1935 has less red and has a much sharper image.












Paper - until approx 1932 stamps were printed on wetted paper for better transference of the ink, this leads to slight shrinkage when the paper dries. For many of the caravel values one can see a difference in size between stamps printed on wet vs dry paper. The is no evidence that the dry paper was used on any of the one farthing printings

**Watermark varieties** No watermark varieties have been recorded on the one farthing value Both blocks still show the Master plate fresh entry on stamp No. 10 and the master plate retouch on



# Halfpenny

Only one plate was used for this value. The earliest printing, received in three deliveries totaling 485,640, between April 10th and June 28th, 1910 was on thin paper and in shades from pale to bright green. The last printing on MCA paper received on Jan 28th 1918 was in dark green on thick paper. The first delivery on Mult. Script CA paper was made in Nov. 1922 and the last in Jan. 1938. Six stamps – Nos. 3, 38, 94, 106, 112 and 119 were retouched before printing commenced and only one other stamp No. 101, was retouched during the whole life of the plate. It will be noted that the weakness at bottom left of the value tablet was not retouched on this value.

### Watermark Mult Crown and CA

A total of 3,624,960 stamps were printed on the CA paper in 6 printings, shades run from pale to dark green and Shades



1910 Specimen



Pale Green



1912 Line Perf





Dark Green 26 Jan 1918 716,520

# Watermark Crown and Script CA

5,161,634 stamps were printed on the Script CA paper in 8 printings, shades run from pale to dark green. Of these the last three printings were printed (1,218840) on dry paper producing a slightly large stamp. 3 printings



Green 22 Jun 1922 683,834



Dark green Nov 1923 755,520



Bluish-green 20 May 1924 1,304,880



Green Apr 27 - Jan 31 1,198,560

3 printings Dry paper



Pale yellowish green May 33 - Apr 35 1,218,840

#### Watermark varieties



**MCA** reversed



**MCA** reversed



**SCA** inverted



**SCA** reversed

# Halfpenny

### Watermark: Mult Crown and CA

Only one plate was used for this value. The earliest printing, received in three deliveries totaling 485,640, between April 10th and June 28th, 1910 was on thin paper and in shades from pale to bright green. The last printing on MCA paper received on Jan 28th 1918 was in dark green on thick paper. The first delivery on Mult. Script CA paper was made in Nov. 1922 and the last in Jan. 1938. Six stamps – Nos. 3, 38, 94, 106, 112 and 119 were retouched before printing commenced and only one other stamp No. 101, was retouched during the whole life of the plate. It will be noted that the weakness at bottom left of the value tablet was not retouched on this value.

PLATE 1 - 1918

#### PERF 13.7 x 13.9 COMB

### TOP LEFT QUARTER OF SHEET

No Master plate fresh entries or retouches, but printing plate retouches on stamps No. 3 and 38

1 2 3 4 5 6



DARK GREEN ON THICK PAPER

### Continued

### PLATE 1 - 1918

### PERF 13.7 x 13.9 COMB

### TOP RIGHT QUARTER OF THE SHEET

This portion of the sheet contains the master plate fresh entry on stamp No 10 and the master plate retouch to stamp No. 11

19
24
31
43

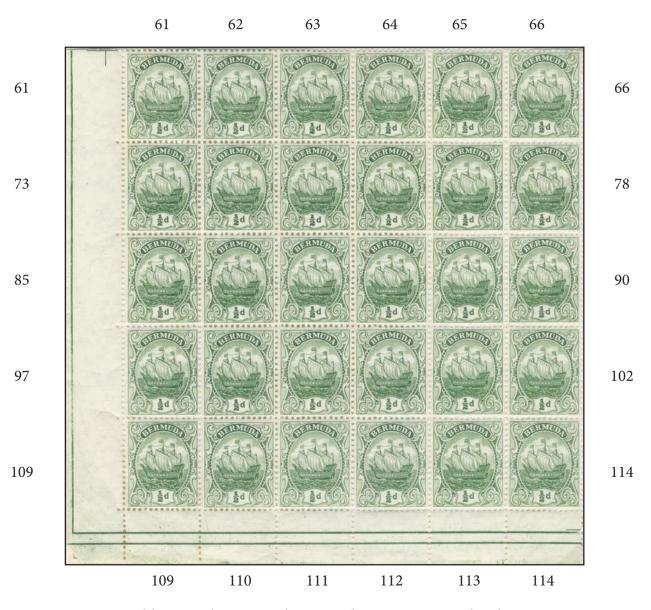
There are no printing plate retouches on this portion of the sheet.

# PLATE 1 - 1918

### PERF 13.7 x 13.9 COMB

### BOTTOM LEFT QUARTER OF THE SHEET

Master plate fresh entry on stamp No. 77 and master plate retouch to stamp No. 112 occur on this portion of the sheet




In addition to the master plate retouch, stamp No. 112 also shows the only plate retouch on this portion of the sheet.

### PLATE 1 -1918

### MULTI CROWN CA - PERF 13.7 x 13.9 COMB

# BOTTOM RIGHT QUARTER OF THE SHEET

On this portion of the sheet Master plate retouches Are visible on stamps No. 80, 96 and 118



Printing plate retouches occur on stamps No. 94, 106 and 119.

# One penny **Pre-production**



Plate II (state II) Master die proof in red Ex Ludington



Plate II (state I) Master die proof in red Ex Ludington



Plate III Master die proof in red Ex Tucker



1d Plate III Plate proof in carmine on un watermarked paper



1d Plate III Plate proof in carmine on un watermarked paper



1d Plate IV Printers Sample




1d Plate IV Printers Sample

# One penny **Pre-production**

1d Plate IV (Die 2) of 1928. Plate proofs in blue on heavy paper

- 1. Shifted transfers. The majority are slearer than on the issued stamps.
- 2. Retouches. The plate proof shows none of the many retouches, which were made to the plate before the stamps were issued, but all the weak areas, later retouched, are visible.
- 3. A few of the flaws on the issued stamps occur on the plate proofs. The heavy blurred lines between the stamps on the plate proof were removed before printing the issued stamps, and occasionally this weakened the frame lines nearby, which in some cases were retouched.

Top left quarter sheet



There are no printing plate retouches on this portion of the sheet. The sheet is ex Ludington, this is the *largest remaining block*.

### Four plates were used to produce this value

Plate I – This plate lasted for nine years, 1910 to 1919, and there are four distinct states of the plate and three papers, thin, medium and thick. In addition to the master plate fresh entries and retouches, there are 43 subjects retouched on the printing plate. Stamp No. 77 can be found in four distinct states, while stamp No. 99 underwent eleven retouches. The last state includes the first "WAR TAX" overprint – printing 360,000 stamps

Plate II - Almost identical to Plate I, produced from the masterplate and the same type was used to produce the value by pantograph. The determining factor on the Crown CA paper is that the paper colour has a bluish-grey tint and the ink is carmine. All one penny plates can be fully plated from small retouches and plate scratches.

Plate I Plate II



# **Plate I**A total of 6,120,120 stamps were printed on the CA paper in 7 printings under Plate 1, shades run from red to rose-red



#### Plate II

A further two printings were produced with the new Plate II for an additional 2,146,800 stamps in carmine (shades on bluish or greyish paper



Carmine Pale carmine

### Watermark varieties



# One penny

### Watermark: Mult Crown and Script CA







Plate II

Plate III

Plate VI

Plate II - Almost identical to Plate I, produced from the masterplate and the same type was used produce the value by panograph. The determining factor on the Crown CA paper is that the paper colour has a bluish-grey tint and the ink is carmine. All one penny plates can be fully plated from small retouches and plate scratches.

Plate III was the shortest lived of the four plates, being used from early in January, 1926, to about October, 1928. The "1d", which was added as usual by pantograph on to the printing plate, is heavier than on Plates I and II and the numeral has square serifs

Plate IV was a completely new printing plate made from a deepened die on which the figure of value was included. The entire design has a different appearance, all the line being more deeply cut (see illustration on p. 13). Stamps from this plate first appeared in about October, 1928, and the plate remained in use until April, 1936. In the early 1930s dry printing from this plate replaced wet printing (that is the paper was no longer moistened before being passed through the press), and this resulted in the stamps being as much as 1mm larger in size, since the paper did not shrink

Plate II

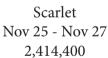


Scarlet Jun 1922 2,414,400



Rose carmine May 1924 2,612,880

Plate III



3 printings



Plate IV





Common de la commo







Shades - from Scarlet to Carmine lake May 28 - Apr 35 15,326,160

19 printings

# One penny

# Stamp 8 - Flag Flaw

While there are a large number of retouches and scratches the flag flaw that occurred only on Plate II on stamp 8 is the most recognized. This flaw shows damage to the mizzenmast flag and adjacent clouds missing. A number also show a dot of colour to the right of the mast.



Flag flaw Plate II



Normal Pos 8 Plate III

Plate III





MCA Carmine



MCA Pale carmine



SCA Scarlet


# One penny

FOUR PRINTING PLATES WERE MADE AND USED DURING THE LIFE OF THIS PARTICULAR VALUE AND DESIGN. THREE FROM THE MASTER PLATE AND THE FOURTH FROM A RE-ENGRAVED DIE.

Plate I – This plate lasted for nine years, 1910 to 1919, and there are four distinct states of the plate and three papers, thin, medium and thick. In addition to the master plate fresh entries and retouches, there are 43 subjects retouched on the printing plate. Stamp No. 77 can be found in four distinct states, while stamp No. 99 underwent eleven retouches. The last state includes the first "WAR TAX" overprint – printing 360,000 stamps

# PLATE I – Dec. 1919 PERF 13.7 x 13.9 COMB – THICK GREYISH PAPER TOP LEFT OUARTER OF THE SHEET

This portion of the sheet contains neither master plate fresh entry or retouch. There is a scratch running diagonally from margin, S.E. through S.W. corner of stamp No. 37 and finishing in the "E" of "BERMUDA" on stamp No. 49. Constatnt flaws – large dot in front of foresail and dots over barrel of "d" in value tablet on stamp No. 27 and dot under the figure "1" on stamp No. 17.



Printing plate retouch to inner frame line of value tablet in stamp No. 18 – barely discernible on thick paper.

Plate I - top left quarter

	_				
	2	WAR TAX	4	5	WAR TAX
.55				5-20-5 	N. L.
13	14 (Solution)	15	16	17	18
To the second second	古	7. q	NRE THE	7	*道原
25	26	27	28	WAR TAX	30
THE TO	733		Tip de la constant de	ALAR.	THE STATE OF THE S
37	_ 38	39	40	41	42
Common Park	14	Corner la Co	WAR TAX	WAR TAX	CO HAMINO
	1.7	99 5		A DE STORE	Ker
49	50	51	52	WAR TAX	54
; Co	With the second	*IB	WHEN THE PROPERTY OF THE PROPE	The state of the s	3:400

### PLATE I – Dec. 1919

### PERF 13.7 x 13.9 COMB – THICK GREYISH PAPER

# TOP RIGHT QUARTER OF THE SHEET

This portion of the sheet contains the master plate fresh entry on stamp No 10 and the master plate retouch to stamp No. 11

10

11

12

9

8

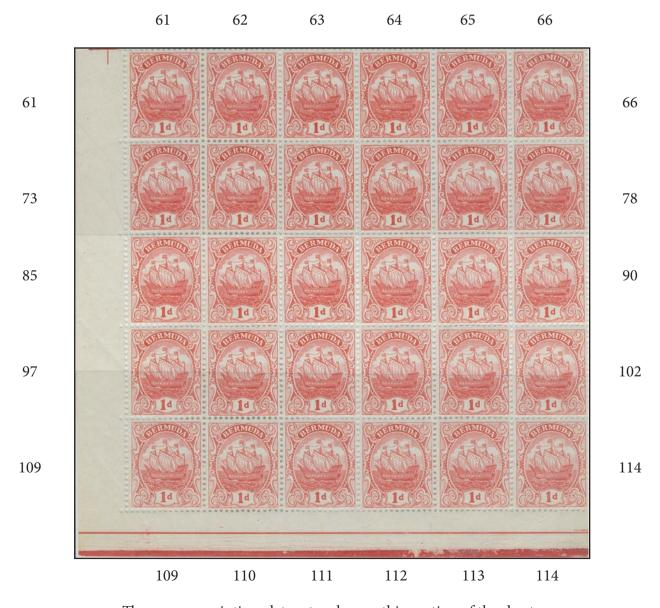
7

7 12 1d ( 1d ( 1d STRMUD ERMUD 19 24 1d 1d ) 1d ( 1d 1d STRMUDA WRMUD) SORMOD 31 36 1d ( 1d 1d ( 1d ( 1d NATURE OF THE PARTY OF THE PART ORMUDA. STRMIDE 43 48 1d 60 55 1d 49 50 51 52 54 53

There are no printing plate retouches on this portion of the sheet.

# PLATE I – Dec. 1919 PERF 13.7 x 13.9 COMB – THICK GREYISH PAPER BOTTOM LEFT QUARTER OF THE SHEET

Master plate fresh entry on stamp No. 77 and master plate retouch to stamp No. 112 occur on this portion of the sheet. There are three scratches running diagonally from the margin S.E. through stamps No. 73,85,86,97 and 98. Another curves downwards from under the "B" and crosses N.E. corner of value tablet on stamp No. 75 and another small scratch in the value tablet of stamp No. 114. Constant flaws – dot to right of "d" in value tablet of stamps No. 61 and 63 – "accent" over "d" in the value tablet of stamp No. 74.




There are no printing plate retouches on this portion of the sheet.

### PLATE I -1910

### PERF 13.7 x 13.9 COMB

### BOTTOM RIGHT QUARTER OF THE SHEET

On this portion of the sheet Master plate retouches Are visible on stamps No. 80, 96 and 118




Printing plate retouches occur on stamps No. 94, 106 and 119.

# One penny WAR TAX

A compulsory levy was applied between May 1918 and December 1920 in addition to the regular postal rate. Stamps were overprinted WAR TAX to show that the levy had been paid.



1d empire rate plus 1d levy



The overprinted stamps were used for regular postage after December 1920. 2 ½d rate to USA

PLATE II - Nov. 1922

PERF 13.7 x 13.9 COMB

RED CARMINE (STATE A)

### TOP LEFT QUARTER OF SHEET

There are no master plate fresh entries or retouches on this part of the sheet. Scratch through stamps No. 37 and 49 - same as on the MCA paper. Another scratch runs through the S. E. corner of value tablet of stamp No 54. Constant flaws - dot in front of foresail and dots over barrel of 'd' in value tablet of stamp No 27, also dot under '1' of stamp No 17.

4

5

6

3

1

2

BERMUD SERMUDA SERMUD SERMUD STRMUDA 1 6 1d 1d 1d 1d ( 1d ( 1d ( ERMUDA STRMUD SERMID SERMUD SERMUDA SERMID 13 18 1d ( 1d ( 1d ( 1d ( 1d 1d TORMUDA STRING SERMUDA SERMUD SERMUD SERMUD 25 30 1d 1d 1d ( 1d ) 1d ( 1d TRMUD PRIMITO STRMUD SERMUDA SERMUDA SERMUD 37 42 1d ( 1d Id 1d 1d 1d ( SERMUDA SERMOD STEMPO STRMUD SERMUDA SERMODA 49 54 1d 1d ( 1d 1d 1d ( 1d 49 50 51 52 53 54

The printing plate retouch on inner frame line of the value tablet below the value on stamp No. 18 is more apparent in this printing.

7

(continued)

PLATE II - Nov. 1922

### PERF 13.7 x 13.9 COMB

### RED CARMINE (STATE A)

### TOP RIGHT QUARTER OF THE SHEET

Master plate fresh entry on stamp No. 10 and master plate retouch on stamp No. 11 appear in this portion of the sheet. Scratch running S. from value tablet of No. 11 to the mainsail of No. 23 and another running S.W. through the value tablet of No 33. To the "B" of No. 45. A heavy scratch runs from lower right scroll of No. 34, S.W through Nos. 46, 57, 68, 80, 92 and 105. There are several constant flaws, the more prominent being blob of colour on weakened mizzen flag on stamp No. 8 (first state).

10

11

12

9

8

7 12 1d 1d 1d 1d 19 24 1d ( 1d 1d ( 1d ( 1d RIMUDA ERMUDA TERMUD MIMILDO 36 31 1d 1d ( 1d 1d 1d 1d ( TRMUD RMUD 48 43 1d ( 1d 1d ( 1d ( 1d ( 1d TERMIDO RMID ORMUD) 60 55 1d 1d 1d ( 1d ( 1d ( 1d 57 58 59 55 56 60

Printing plate retouch to inner frame line of value tablet on stamp No. 46.

PLATE II – Nov. 1922

### PERF 13.7 x 13.9 COMB

### RED CARMINE (STATE A)

### BOTTOM LEFT QUARTER OF THE SHEET

Master plate fresh entry on stamp No. 77 and master plate retouch to stamp No. 112 occur on this portion of the sheet. There are three scratches running diagonally from the margin S.E. through stamps No. 73,85,86,97 and 98. Another curves downwards from under the "B" and crosses N.E. corner of value tablet on stamp No. 75 and another small scratch in the value tablet of stamp No. 114. There are several constant flaws, the more prominent being an acute accent on the "d" in the value tablet of No. 74, two blobs of colour on the mizzen sail and rigging of No. 86, and a series of dots running from No. 86, and a series of dots running from No. 90.



The are no printing plate retouches on this portion of the plate.


PLATE II - Nov. 1922

### PERF 13.7 x 13.9 COMB

### RED CARMINE (STATE A)

### BOTTOM RIGHT QUARTER OF THE SHEET

Master plate retouches Nos. 80, 96 and 118 appear on this portion of the sheet. A bad scratch which started in No. 46, continues S.W. from the top right of No. 67, turns S. through No. 80 and joins a second scratch running S.E through No. 92 and finishing in No. 105. There is also a horizontal scratch in the rigging of main and mizzen mast on No. 120. Constant flaws – three heavy dots in mailsail on No. 68, line of dots from No. 79 through 91, and a blot of colour in S.W. scroll of No. 103.



Printing plate retouches occur on stamps No. 72 (heavy), 84, 104, 107 and 120

PLATE II - July 1924

PERF 13.7 x 13.9 COMB

ROSE CARMINE (STATE B)

### TOP LEFT QUARTER OF SHEET

There are no master plate fresh entries or retouches on this part of the sheet. All scratches and flaws as in State A of the plate are visible, although not so prominent.



There is a printing plate retouch on inner frame line of the value tablet beneath the value on stamp No. 18.

7

8

9

(continued)

PLATE II - July 1924

PERF 13.7 x 13.9 COMB

ROSE CARMINE (STATE B)

### TOP RIGHT QUARTER OF THE SHEET

Master plate fresh entry on stamp No. 10 and master plate retouch on stamp No. 11 appear in this portion of the sheet. All the scratches and flaws are as in State A, except the scratch from S.E corner of No. 34. This has now disappeared from No. 34 – appears only faintly on No. 46, but remains heavy on No. 57. On No. 8, the large flaw on the mizzen flag appears to have been removed and an attempt has been made to repair the flag, although a large dot to the right of it remains.

10

11

12

STRMID STRMUD SERMID STRMUD 7 12 1d 1d RMUD STRMUD 19 24 1d 1d ( 1d ( 1d ( 1d ( 1d RIMUD TORMOD STRIME SERMIND) RMUD 31 36 1d 1d 1d 1d 1d 1d ( RMUDA THEMOTO THE 48 43 1d 1d ( 1d ( 1d 1d 1d PRMUD ERMUDA STRIME 60 55 1d ( 1d 1d 1d 1d 1d 56 58 59 60 55 57

Printing plate retouch to inner frame line of value tablet on stamp No. 46.


PLATE II - July 1924

PERF 13.7 x 13.9 COMB

### ROSE CARMINE (STATE B)

### BOTTOM LEFT QUARTER OF THE SHEET

Master plate fresh entry on stamp No. 77 and master plate retouch to stamp No. 112 occur on this portion of the sheet. All scratches and flaws are in State A, except that the scratch through No. 73,85,86,97 and 98 is much fainter.



The are no printing plate retouches on this portion of the plate.


PLATE II - July 1924

PERF 13.7 x 13.9 COMB

### ROSE CARMINE (STATE B)

### BOTTOM RIGHT QUARTER OF THE SHEET

Master plate retouches Nos. 80, 96 and 118 appear on this portion of the sheet. All scratches and flaws are as in State A, except that the scratches are not so apparent.



Printing plate retouches occur on stamps No. 72 (heavy), 84, 104, 107 and 120.

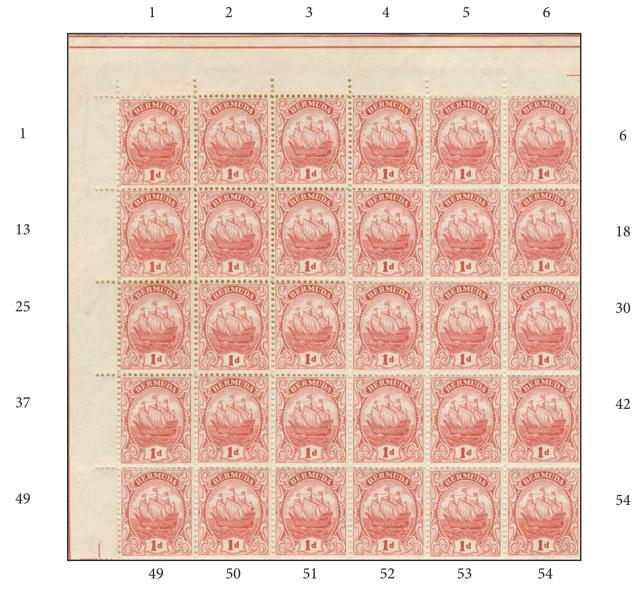
PLATE III - 1927

PERF 13.75 LINE

**SCARLET** 

#### TOP LEFT QUARTER OF SHEET

There are no master plate fresh entries or retouches on this part of the sheet. Owing to the weakness of the inner frame line of the value tablet, 90 out of the 120 subjects were retouched in that area. Some scratches became extensive during the life of the plate. A constant flaw shows the background lines at top of No. 49 to be worn.



Printing plate retouches to inner frame line of value tablet on Nos. 1 to 6, 13 to 16, 18, 26 to 28, 37 to 39 and 49 to 54.

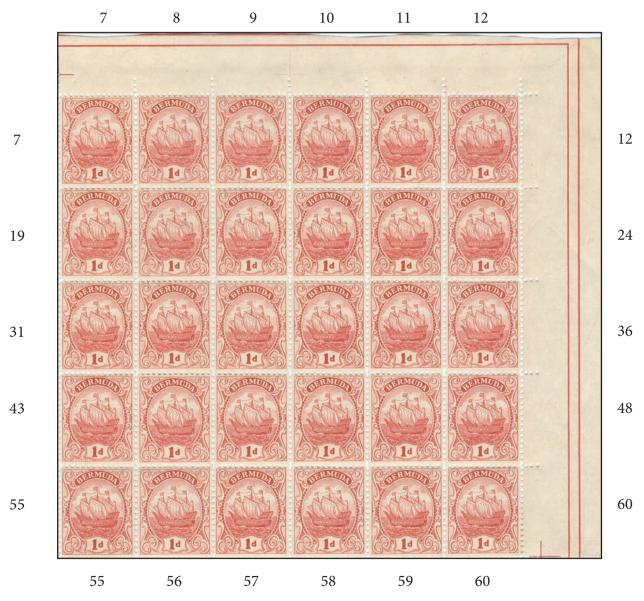
PLATE III - 1927

PERF 13.75 LINE

#### **SCARLET**

#### TOP RIGHT QUARTER OF THE SHEET

Master plate fresh entry on stamp No. 10 and master plate retouch on stamp No. 11 appear in this portion of the sheet. There are a number of constant flaws on this section - a wavy line of dots running E through Nos. 21, 22, 23 and ending in a bad gash on No. 24 and a large flaw near the second pearl S.W of 'B'.



There are printing plate retouches to the inner frame line of the value tablet on Nos 7, 8, 12, 19 to 24, 31 to 33, 35, 36, 43 to 48, 55, 56, 58 and 59. No. 35 has an additional retouch to the outer frame line of the value tablet.


PLATE III - 1927

PERF 13.75 LINE

#### **SCARLET**

## BOTTOM LEFT QUARTER OF THE SHEET

Master plate fresh entry on stamp No. 77 and master plate retouch to stamp No. 112 occur on this portion of the sheet. The constant flaws are a series if dots and a scratch on No. 63, a line of dots joining foremast to mainsail on No. 76, weak background lines at top of No. 90 and weak background lines in S.E scroll of No. 99.



There are printing plate retouches to the inner frame line of the value tablet on Nos. 61 to 63, 74, 75, 77, 85 to 87, 90, 97 to 102 and 109 to 114.

67

68

69

(continued)

PLATE III - 1927

PERF 13.75 LINE

#### **SCARLET**

#### BOTTOM RIGHT QUARTER OF THE SHEET

Master plate retouches Nos. 80, 96 and 118 appear on this portion of the sheet. There is a constant flaw consisting of worn background lines at top of No. 68. A smudge of colour runs diagonally from No. 104 S.W to No. 115 but it is not constant and there are also several scratches.

70

71

72

RMUD STORMUD STEMPO MINIO SERMIDA STRMUD 67 72 1d ( 14 1d ( 1d 1d 1d SERMOD RIMUDA OF MUDD STEMPE 79 84 1d ( 1d 1d ( 1d ( 1d RIMID SERMIDA RMUD STRIMUDA OTHER DE 96 91 1d ( 1d 1d 1d 1d 1d RMUD OF IMUD STRIMED 108 103 1d 1d 1d 1d 1d ( RMUD TRMUD 120 115 1d 115 116 117 118 119 120

Printing plate retouches to inner frame line of value tablet are found on Nos. 67 to 69, 71, 72, 81 to 84, 91, 94 106, 108, 115 to 117, 119 and 120.


PLATE IV - 1931

PERF 13.75 LINE

#### **ROSE RED**

## TOP LEFT QUARTER OF SHEET

This plate was made from a new die – possibly taken from an impression of the original transfer roller of the master die and with the value included. There are a number of shifted transfers. The background is weak in the top left corner of Nos. 13, 14, 26, 38, and the frame line is weak at bottom right of No. 18.



Retouches to frame line at top of right corner of No 1, and background lines in top left corner of No 37.

PLATE IV - 1931

PERF 13.75 LINE

#### **ROSE RED**

## TOP RIGHT QUARTER OF THE SHEET

As in other parts of the sheet, there are a number of shifted transfers. Background and scroll weak at lower left side of No. 12 – dot in scroll in left side of No. 24 – dots and flaws to left of foresail on No. 44 – blot of colour below "B" on No. 48 – frame broken on lower right side of No. 50 and dots in top left corner of the value tablet on No. 60.



Lower right corner of value tablet (outer frame line) retouched on No. 10 – top right frame line retouched on No. 31 and outer frame line of value tablet at bottom left is retouched on No. 46.


PLATE IV - 1931

PERF 13.75 LINE

#### **ROSE RED**

#### BOTTOM LEFT QUARTER OF THE SHEET

A number of shifted transfers. Many minor flaws but only two constant flaws are worthy of note – the right frame line is weak at bottom right corner of No. 86 and the scroll lines at bottom left corner of No. 114 are weak.



Retouch to right frame line at the top right corner of stamp No. 101.


PLATE IV - 1931

PERF 13.75 LINE

## **ROSE RED**

## BOTTOM RIGHT QUARTER OF THE SHEET

Some shifted transfers. Many minor flaws but two constant flaws of note – dot between the flags on the main and mizzen masts on No. 70 and the right frame line is weak at top right on No. 103.



Retouch to scroll below bottom right corner of value tablet on No. 95.

# Penny halfpenny

## Watermark: Mult Crown and Script CA

The postage rate for overseas mail was increase to 1½d in 1934, therefore a new value was needed.

This value was made from a re-engraved die, with figures of value included, on which the lines of the design have all been deepened. Issued 27 March 1934.



Imperf plate proof on thick card

6 printings all on dry paper





Red-brown (shades) Feb 1934 - Apr 35 1,991,760



1½d stamp paying the surface rate to New York, the USA 40c paying airmail from New York to Lima Peru. Received in New York on 3 December and backstamped Lima Peru 8 - XII / 1934.

#### Watermark varieties

No watermark varieties have been recorded on the one farthing value

This value was made from a re-engraved die, with figures of value included, on which the lines of the design have been deepened.

PLATE I – 27th March, 1934

PERF 13.75 or 13.75 x 14 LINE

**RED - BROWN** 

# TOP LEFT QUARTER OF THE SHEET

There are no varieties

	1	2	3	4	5	6	
	3-34						
1	COUNTY OF		Common		011416		6
13	COLLEGE CONTRACTOR OF THE COLLEGE CONTRACTOR OF THE COLLEGE CO						18
25	COMMON OF THE PARTY OF THE PART	Common Co	Common and the common	Buch	Commo	Commo	30
37	COUNTY OF THE PARTY OF THE PART	COMMO	STATE OF THE STATE	1184 (S)	Commo	Carring	42
49	COMMON			Common Co	Common Co	Composition of the Composition o	54
	49	50	51	52	53	54	

This value was made from a re-engraved die, with figures of value included, on which the lines of the design have been deepened.

PLATE I – 27th March, 1934

PERF 13.75 or 13.75 x 14 LINE

## RED - BROWN

# TOP RIGHT QUARTER OF THE SHEET

There are no varieties

	7	8	9	10	11	12		
7	(1) 11 (S)	GIEJ 65				J. 184 C		12
19	(3) 18ª (2)					Common Co		24
31	(184 C)	184 6	184 (6)			Caramon S		36
43	Common Co	Control of the contro	Common Co	COLUMN )	COMPANY OF THE CONTRACT OF THE	CGREMITO O		48
55	Control of the contro	The S	Community of the Commun	Ed (S)	COUNTRY	Common Co	L.	60
	55	56	57	58	59	60		


PLATE I – 27th March, 1934

PERF 13.75 or 13.75 x 14 LINE

RED - BROWN

## BOTTOM LEFT QUARTER OF THE SHEET

There are no varieties.




## PLATE I – 27th March, 1934

## PERF 13.75 or 13.75 x 14 LINE

## RED - BROWN

# BOTTOM LEFT QUARTER OF THE SHEET

There are no varieties.



# Two pence

Only one plate was used for this value. The earliest printing, received in three deliveries totaling 485,640, between April 10th and June 28th, 1910 was on thin paper and in shades from pale to bright green. The last printing on MCA paper received on Jan 28th 1918 was in dark green on thick paper. The first delivery on Mult. Script CA paper was made in Nov. 1922 and the last in Jan. 1938. Six stamps – Nos. 3, 38, 94, 106, 112 and 119 were retouched before printing commenced and only one other stamp No. 101, was retouched during the whole life of the plate. It will be noted that the weakness at bottom left of the value tablet was not retouched on this value.



Un-official bisect that was accepted for the local 1d rate

#### Watermark varieties



reversed

PLATE I – Jan 1913

#### PERF 13.8 x 13.9 COMB

#### TOP HALF OF SHEET

Only one printing plate of 60 subjects, using LEFT half of the master plate was made for this value, so that master plate fresh entry on stamp No. 10 from the whole plate of 120 subjects becomes No. 4 on the half plate. Similarly master plate retouche on stamp No. 11 becomes No. 5 and so on. The weakness in the outer frame line of the value tablet was retouched on all stamps except one – No. 35, which was missed. The figure "2" is malformed in stamp No. 26




There are no printing plate retouches on this half of the sheet other than that to the outer frame line of the value tablets

PLATE I – Jan 1913

#### PERF 13.8 x 13.9 COMB - GREY

#### **BOTTOM HALF OF SHEET**

Master plate retouches appear on stamps Nos. 38, 48 and 58 (whole plate Nos. 80. 96 and 118). Stamp No. 35 illustrates the missing plate retouch to the outer frame line of the value tablet. There is distinct doubling of this retouch visible on stamps No. 49 and 50.



There are no printing plate retouches on this half of the sheet other than to the outer frame line of the value tablets.

# Two pence halfpenny

## PLATES I & II 1912-1932 and 1932-1936

Two plates were used for this value, the first plate being made from the master plate of 120 subjects and lasted for 20 years. Due possibly to hardening failure, this plate suffered extensive retouching throughout its life. By 1926 the plate was showing considerable wear which, added to burnishing to remove scratches and flaws resulted in the almost complete disappearance of some of the finer lines of the design on some stamps. There were two changes of colour – blue to green on change of foreign postage rate to 3d in 1922 and back again to blue in 1926, when the foreign rate reverted to 2½d. Thin and medium papers were used - with the exception of the last printing on MCA paper (1920) which appeared on thick, unsurfaced bluish-grey paper. There are three varieties of watermark – inverted, reversed and inverted reversed. As in the case of the 1d plate IV, Plate II of the 2½d was made from a re-engraved die, with the value added, apparently by strengthening the lines of an impression of the original roller or transfer die. Two states of this plate exist, as shown by Nos. 17 and 21, which are found un-retouched in the first state and retouched in the second. Examples of the second state of Nos. 17 and 21 are scarce.

Watermark: Crown and CA

Plate I





Thin paper Sep - Dec 1912 2,040,480



Medium paper Aug 13 - Feb 16 924,480



Thick paper Apr 1920 481,920

7 printings

Watermark: Crown and Script CA



Pale sage-green 4 Aug 1922 228,920



Sage-green 18 May 1923 911,040



Deep sage-green 26 Feb 1925 748,920





Ultramarine (shades) Aug 26 - Jul 31 3,183,000

Plate II





OR WILL

Ultramarine Dec 31 - Apr 1935 2,158,900

# 9 printings





Showing "2" of plate II

# Two pence halfpenny

# Watermark: Mult Crown and Script CA

#### Watermark varieties



MCA inverted



MCA reversed



MCA inverted & reversed



MCA reversed



MCA inverted & reversed

Plate I

Cover sent to Austria, rate was short ½d so charged 10c



2 ½d rate to USA, registration paid by use of the three pence registered

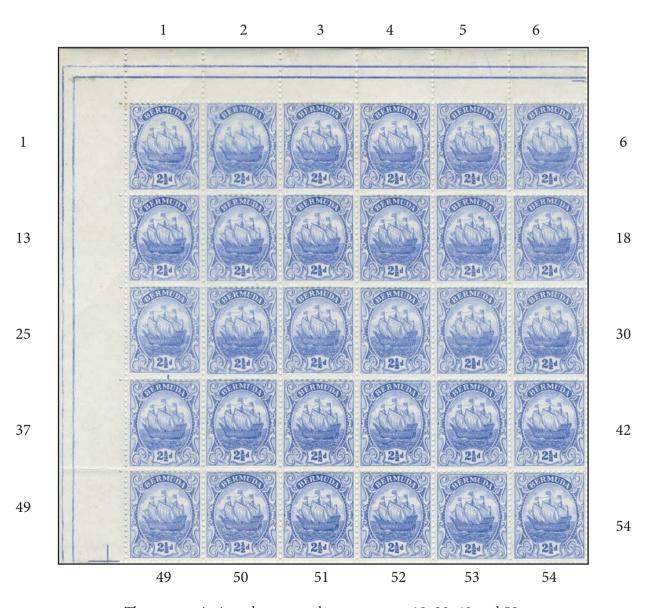
#### PLATE I - 1912-1932

#### MULTI CROWN CA - PERF 13.8 x 13.9 COMB

#### BRIGHT BLUE ON THICK, UNSURFACED, BLUEISH /GREYISH PAPER - 1920 PRINTING

## TOP LEFT QUARTER OF SHEET

There are no master plate fresh entries or retouches on this portion of the sheet. The lower half of row 3 and the upper half of row 4 are slurred and smudged



There are printing plate retouches on stamps 18, 28, 40 and 53.

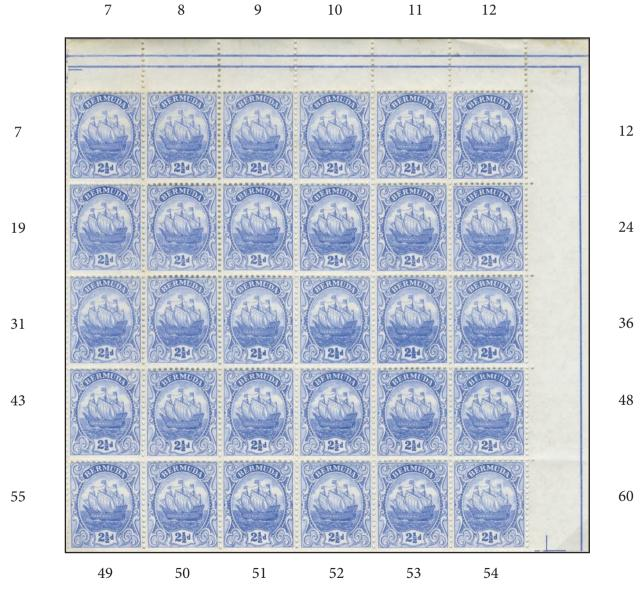
#### PLATE I – 1912-1932

#### MULTI CROWN CA - PERF 13.8 x 13.9 COMB

#### BRIGHT BLUE ON THICK, UNSURFACED, BLUEISH PAPER - 1920 PRINTING

## TOP RIGHT QUARTER OF THE SHEET

Master plate fresh entry on stamp No. 10 and master plate retouch on stamp No. 11 are visible on this portion of the sheet. The lower half of the stamps in row 3 and the upper half of those in row 4 are slurred and smudged, as in the top left quarter



The are printing plate retouches on stamps 8, 19, 20, 31, 43, 55 and 56.

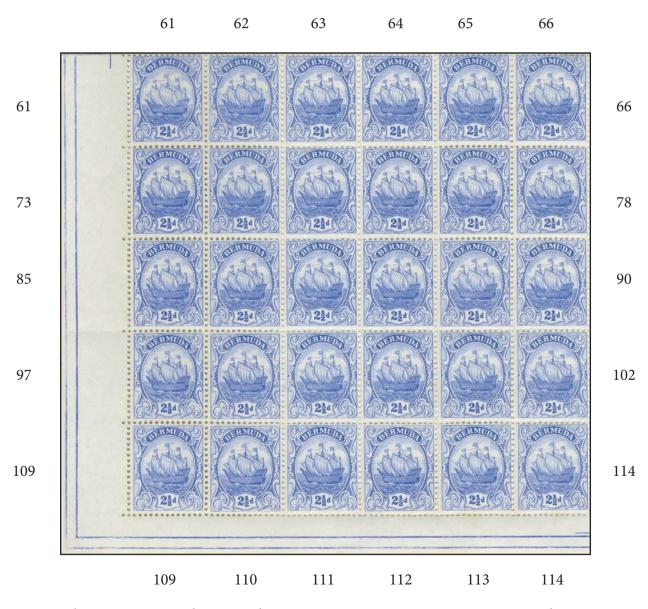
#### PLATE I - 1912-1932

#### MULTI CROWN CA - PERF 13.8 x 13.9 COMB

## BRIGHT BLUE ON THICK, UNSURFACED, BLUEISH PAPER - 1920 PRINTING

# BOTTOM LEFT QUARTER OF THE SHEET

Master plate fresh entry on stamp No. 77 and master plate retouch to stamp No. 112 occur on this portion of the sheet



There are printing plate retouches on stamps 65, 66, 73, 76, 78, 88, 98, 99 and 110.

#### PLATE I - 1912-1932

#### MULTI CROWN CA - PERF 13.8 x 13.9 COMB

## BRIGHT BLUE ON THICK, UNSURFACED, BLUEISH PAPER - 1920 PRINTING

# BOTTOM RIGHT QUARTER OF THE SHEET

On this portion of the sheet Master plate retouches are visible on stamps No. 80, 96 and 118

STEMPO STRMOD TEMPO TRIMUD STEMUD 

There are printing plate retouches occur on stamps No. 68, 91, 104 and 116.

# Two pence halfpenny

# PLATES I & II Watermark: Mult Crown and Script CA 1912-1932 and 1932-1936

Two plates were used for this value, the first plate being made from the master plate of 120 subjects and lasted for 20 years. Due possibly to hardening failure, this plate suffered extensive retouching throughout its life. By 1926 the plate was showing considerable wear which, added to burnishing to remove scratches and flaws resulted in the almost complete disappearance of some of the finer lines of the design on some stamps. There were two changes of colour – blue to green on change of foreign postage rate to 3d in 1922 and back again to blue in 1926, when the foreign rate reverted to 2 1/2d. Thin and medium papers were used – with the exception of the last printing on MCA paper (1920) which appeared on thick, unsurfaced bluish-grey paper. There are three varieties of watermark – inverted, reversed and inverted reversed. As in the case of the 1d plate IV, Plate II of the 2 1/2d was made from a re-engraved die, with the value added, apparently by strengthening the lines of an impression of the original roller or transfer die. Two states of this plate exist, as shown by Nos. 17 and 21, which are found un-retouched in the first state and retouched in the second. Examples of the second state of Nos. 17 and 21 are scarce.

BLUE 1912 - 1922 Mult: Crown CA Plate I

Yellow = MP retouches Orange = MP Fresh entries Other colours = Plate retouch shade = MP and retouch

1	2	3	4	5	6	7	8	9	10	11	12
13	14	15	16	17	18	19	20	21	22	23	24
25	26	27	28	29	30	31	32	33	34	35	36
37	38	39	40	41	42	43	44	45	46	47	48
49	50	51	52	53	54	55	56	57	58	59	60
61	62	63	64	65	66	67	68	69	70	71	72
73	74	75	76	77	78	79	80	81	82	83	84
85	86	87	88	89	90	91	92	93	94	95	96
97	98	99	100	101	102	103	104	105	106	107	108
109	110	111	112	113	114	115	116	117	118	119	120

25 retouches

GREEN 1922 – 1926 Mult: Script CA Plate I BLUE 1926 – 1932 Mult: Script CA Plate II

1	2	3	4	5	6	7	8	9	10	11	12
13	14	15	16	17	18	19	20	21	22	23	24
25	26	27	28	29	30	31	32	33	34	35	36
37	38	39	40	41	42	43	44	45	46	47	48
49	50	51	52	53	54	55	56	57	58	59	60
61	62	63	64	65	66	67	68	69	70	71	72
73	74	75	76	77	78	79	80	81	82	83	84
85	86	87	88	89	90	91	92	93	94	95	96
97	98	99	100	101	102	103	104	105	106	107	108
109	110	111	112	113	114	115	116	117	118	119	120

1	2	3	4	5	6	7	8	9	10	11	
13	14	15	16	17	18	19	20	21	22	23	1
25	26	27	28	29	30	31	32	33	34	35	**
37	38	39	40	41	42	43	44	45	46	47	4
49	50	51	52	53	54	55	56	57	58	59	(
61	62	63	64	65	66	67	68	69	70	71	
73	74	75	76	77	78	79	80	81	82	83	8
85	86	87	88	89	90	91	92	93	94	95	9
97	98	99	100	101	102	103	104	105	106	107	1
109	110	111	112	113	114	115	116	117	118	119	1

#### PLATE I - 1912-1932


In 1922 the foreign postage rate was raised from 2 1/2d to 3d and the 2 1/2d was issued in sage green. Prior to the first printing in pale sage green, the printing plate was retouched on two further subjects – Nos. 80 and 103, and again before the second printing in dull sage green on Nos. 63, 94, 105 and 106. In 1926 the rate reverted to 2 1/2d and so this value was again printed in blue.

#### MULTI SCRIPT CA - PERF 13.8 x 13.9 COMB

## 1924 PRINTING DEEP SAGE GREEN

## TOP LEFT QUARTER OF SHEET

There are no master plate fresh entries or retouches on this portion of the sheet



There are printing plate retouches on stamps 18, 28, 40, 42 and 53.


#### PLATE I - 1912-1932

## MULTI SCRIPT CA - PERF 13.8 x 13.9 COMB

#### DEEP SAGE GREEN - 1924 PRINTING

## TOP RIGHT QUARTER OF THE SHEET

Master plate fresh entry on stamp No. 10 and master plate retouch on stamp No. 11 are both visible on this portion of the sheet.



There are printing plate retouches on stamps 8, 19, 20, 31, 43, 55 and 56.

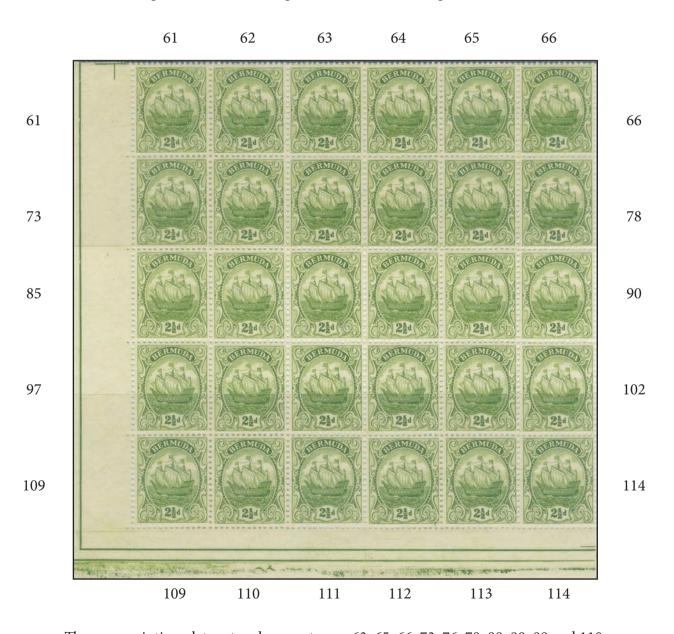
#### PLATE I – 1912-1932

#### MULTI SCRIPT CA - PERF 13.8 x 13.9 COMB

#### DEEP SAGE GREEN - 1924 PRINTING

#### BOTTOM LEFT QUARTER OF THE SHEET

Master plate fresh entry on stamp No. 77 and master plate retouch to stamp No. 112 occur on this portion of the sheet



There are printing plate retouches on stamps 63, 65, 66, 73, 76, 78, 88, 98, 99 and 110.


## PLATE I - 1912-1932

#### MULTI SCRIPT CA - PERF 13.8 x 13.9 COMB

#### DEEP SAGE GREEN - 1924 PRINTING

## BOTTOM RIGHT QUARTER OF THE SHEET

On this portion of the sheet Master plate retouches are visible on stamps No. 80, 96 and 118



There are printing plate retouches occur on stamps No. 68, 80 (in addition To MP retouch), 91, 94, 103 to 106 and 116.

# Two pence halfpenny

#### PLATE II - 1932-1936


The new printing plate for this value was made in 1932 from a re-engraved die, with the value added, probably by strengthening the lines of an impression from the original roller or transfer die. The whole appearance of the stamps from this plate is different to those of Plate I – the value tablet and figures of value are deeply engraved and the figures are taller than those of Plate I. Two states of this plate exist, as shown by Nos. 17 and 21, which are found un-retouched in the first state and retouched in the second, possibly in 1934-35. There are 5 slight retouches in addition to 17 and 21 – Nos. 3, 38, 91, 116 and 117.

#### MULTI SCRIPT CA - PERF 13.75 LINE

#### SECOND STATE - PALE ULTRAMARINE

#### TOP LEFT QUARTER OF SHEET

Nos. 3, 17 and 38 are retouched on this portion of the sheet. There are also two slight shifted transfers on Nos. 38 and 39 – No. 38 on left of upper frame line and right frame line at top and No. 39 top of left line and scroll.



7

8

(continued)

#### PLATE II - 1932-1936

## MULTI SCRIPT CA – PERF 13.75 LINE

#### SECOND STATE - PALE ULTRAMARINE

# TOP RIGHT QUARTER OF THE SHEET

Only stamp No. 21 is retouched on this portion of the sheet – the top left corner frames lines and upper scroll appear heavy

10

11

12

9

OTHER DE COMME OTHER DE 7 12 19 24 CORNELLO 31 36 43 48 OF THE PARTY OF RIVING OTHER DE STEVED 55 60 55 56 57 59 60 58


## PLATE II - 1932-1936

## MULTI SCRIPT CA – PERF 13.75 LINE

## SECOND STATE - PALE ULTRAMARINE

# BOTTOM LEFT QUARTER OF THE SHEET

There are no retouches on this part of the sheet.




#### PLATE II - 1932-1936

## MULTI SCRIPT CA – PERF 13.75 LINE

## SECOND STATE - PALE ULTRAMARINE

# BOTTOM RIGHT QUARTER OF THE SHEET

Stamps No. 91, 116 and 117 are retouched on this portion of the sheet.



# Three pence

This value was also made from a single plate of 60 subjects from the left half of the master plate and lasted from Jan 1913 to April 1936. Only one printing was made on MCA paper delivered in two consignments totaling 123,420 stamps, the first (60,000 on 8th Nov 1912) and the second (63,420 on Nov 12, 1912) on medium paper. When the foreign postal rate was raised to 3d in 1922 a large stock on the MCA paper remained, co that the new supply, printed in blue on Multi Script CA paper was not required until Dec 1924. The colour reverted to purple on yellow when the postal rate was reduced to  $2\frac{1}{2}$ d in October 1926.

Watermark: Crown and CA

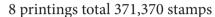
1 printing



Purple on yellow Nov 1912 123,420

Watermark: Crown and Script CA

1 printing





Ultramarine 18 Jun 1924 65,400



Purple on yellow



Purple on lemon



Reddish purple on bright yellow



Double SPECIMEN overprint, one albino

## Watermark varieties



SCA inverted




3d stamp paying the surface rate to Italy

# Three pence

This value was also made from a single plate of 60 subjects from the left half of the master plate and laster from Jan. 1913 to April 1936. Only one printing was made on MCA paper delivered in two consignments totaling 123,420, the first (60,000 on 8th Nov. 1912) on thin paper and the second (63,430 on Nov. 12th, 1912) on medium paper. When the foreign postal rate was raised to 3d in 1922, a large stock on MCA paper remained, so that the new suppl, printed in blue on Multi Script CA paper was not required until Dec. 1924. The colour reverted to purple on yellow when the postal rate was reduced to 2 1/2d in Oct. 1926

PLATE I – Jan 1913 PERF 13.8 x 13.9 COMB TOP HALF OF SHEET

Line outside top right corner – part of master plate fresh entry on stamp No. 4, has been completely burnished out, but lines within the scroll remain. Master plate retouch on stamp No. 5 appears in this portion of the sheet.



There are no printing plate retouches on this half of the sheet.


PLATE I – Jan 1913

PERF 13.8 x 13.9 COMB

## PURPLE ON PALE YELLOW

## BOTTOM HALF OF SHEET

Master plate retouches appear on stamps Nos. 38, 48 and 58.



There are no printing plate retouches on this half of the sheet.

# Three pence

# Watermark: Mult Crown and CA

When the foreign postal rate was raised to 3d in 1922, a large stock on MCA paper remained, so that the new supply, printed in blue on Multi Script CA paper was not required until Dec. 1924.

No 3 master plate retouch

OT ELED OTHER DE OF THE PARTY CORNED OTHER D OTT TO 3d 3d 3d 3d 3d 3d OF THE O STIME OTHER DE OF THE PARTY OF THE CONTROL OF 3d 3d 3d 3d 3d 3d OF THE PARTY OT WID CONTRACTOR OF THE PARTY OF THE OF WIED OTHER) CHILD 3d 3d 3d( 3d 3d ( 3d ( OF THE PARTY CONTROL CHILD) OTHER DE CONTROL OF COUNTY) 3d 3d 3d 3d 3d 3d CHILIDA OF THE PERSON OF THE PARTY COMMIN OF THE PARTY OF OTHER DE 3d 3d 3d ( 3d ( 3d 3d OTHER) COLUMN OTHER DE OF THE PARTY OF TH OF WILL OTTO DE 3d 3d 3d( 3d 3d 3d OTHER DE OTH WOOD CONTROL CONTROL OF OTT TO OTHER D 3d 3d 3d 3d 3d 3d OF THE PARTY OF TH OF THE PARTY OF TH OTHER DE OF THE PARTY OF TH OTHER DE OTTO DE 3d 3d 3d 3d 3d 3d CORMINA OF THE PARTY OF TH OTHER DE OTHER DE STATE OF THE PARTY CONTROL OF 3d 3d 3d 3d 3d 3d OTHER) STATUTO STRING OTHER DE OTHER DE OTHER DE 3d 3d 3d 3d 3d 3d

One of two recorded sheets of the 3d ultramarine

# Four penny

Owing to the lack of use and large remaining stocks of the 4d. "Dock" type stamp, the 4d. "ship" type did not appear until 1st Sept. 1919. Only one printing was made on MCA paper with 48,060 stamp being received on 16th April 1919. Again only one plate of 60 subjects from the left half of the master plate was made. Quality of ink and impression of individual stamps make identification of master plate retouches very difficult.

Watermark: Crown and CA

Watermark: Crown and Script CA



Red on yellow 16 Apr 1919 48.060



Red on yellow 18 Jun 1924 63.600



Bright red on yellow 20 May 1928 61.200



Scarlet on yellow Jan 31 - May 33 114.780



2½d rate to the US plus 3d registration fee

#### Watermark varieties



SCA Reversed




PLATE I – 1st Sept. 1919

PERF 13.8 x 13.9 COMB

#### **RED ON YELLOW**

#### TOP HALF OF SHEET

Master plate fresh entry visible on stamp No. 4, also master plate retouch on stamp No. 5 but very difficult to identify.



There are no printing plate retouches on this half of the sheet.


PLATE I – 1st Sept. 1919

PERF 13.8 x 13.9 COMB

#### **RED ON YELLOW**

#### **BOTTOM HALF OF SHEET**

There are no master plate fresh entries on this part of the sheet, but master plate retouches appear on stamps Nos. 38, 48 and 58 – again very difficult to identify.



There are no printing plate retouches on this half of the sheet

# Six pence

Only one plate of 60 subjects, from the left half of the master plate, was made for this value. There were 3 printings on MCA paper – 24,480 stamps, bright purple on thin paper received May 9th, 1910, 49,860, various shades of purple on thin or medium paper, received Nov. 19th, 1912 and 49,410, claret on thick paper, received on April 16th, 1919 but not issued until June 2nd, 1924. In 1924 this value was issued on Mult: Script CA paper in various shades of claret. Three perforations may be found – 13.8 x 13.9 comb and 13.75 x 14 or 13.75 single line.

Watermark: Crown and CA



Bright purple 9 May 1910 24.480



Purple 19 Nov 1912 49.860



Pale claret 16 Apr 1919 29.140

Watermark: Crown and Script CA

3 printings blurry impression



Purple Jun 24 - Jun 29 187,200

3 printings sharp impression



Pale purple Jan 31 - Apr 35 148.800



Cover to South Africa showing images of the screw that attach the plate

#### Watermark varieties

No watermark varieties have been recorded on the six pence value

1

2

Only one plate of 60 subjects, from the left half of the master plate, was made for this value. There were 3 printings on MCA paper – 24,480 stamps, bright purple on thin paper received May 9th, 1910, 49,860, various shades of purple on thin or medium paper, received Nov. 19th, 1912 and 49,410, claret on thick paper, received on April 16th, 1919 but not issued until June 2nd, 1924. In 1924 this value was issued on Mult: Script CA paper in various shades of claret. Three perforations may be found – 13.8 x 13.9 comb and 13.75 x 14 or 13.75 single line.

PLATE I – 1912 - 1934 PERF 13.8 x 13.9 COMB 2nd printing on medium paper – REDDISH PURPLE

#### TOP HALF OF SHEET

Master plate fresh entry visible on stamp No. 4, also master plate retouch on stamp No. 5 are clearly visible

3

5

6

1 6 6d( 6d 6d TORMUD. NO THE REAL PROPERTY. 7 12 6d 6d TEMPO OF RANDO SERMED 13 18 6d TRIMITO 19 24 6d ( TAND 25 30 6d 6d 64 25 26 27 28 29 30

There is a printing plate retouch (1 line) clearly visible on stamp No. 26.

PLATE I – 1912 - 1934

PERF 13.8 x 13.9 COMB

2nd printing on medium paper – REDDISH PURPLE

## BOTTOM HALF OF SHEET

There are no master plate fresh entries on this part of the sheet, but master plate retouches appear on stamps Nos. 38, 48 and 58.

31 32 33 34 36 35 OTWO. STEMPO STIMUD OF MUID 31 36 6d 6d ( 6d COUNTRY OF STATE OF 37 42 6d ( 6d AMID SERVICE . OF THE PARTY OF TH 43 48 6d 6d ( 6d ( 49 54 6d ( 55 60 6d 55 57 58 59 56 60

There are printing plate retouches on stamps 37 (1 line very slight), 39 and 44.

# One shilling

Only one plate of 60 subjects, from the left half of the master plate, was made for this value. It was first issued on 26th. March 1912 and there were 3 printings each on MCA and Script wmk. Paper. Some of the paper used for the first printings appears to be a pale bluish shade and is has not been satisfactorily established that is was or was not due to climatic change, although it is firmly felt that they came from the same printing – 1912. The black on pale olive was definitely that of the 1919 printing. The printing plate was retouched all the was down the left hand side of the first vertical row.

# PLATE I – 1912 - 1936 PERF 13.8 x 13.9 COMB 1912 PRINTING BLACK ON GREEN

#### TOP HALF OF SHEET

Master plate fresh entry on stamp No. 4, also master plate retouch on stamp No. 5 are visible on this portion of the sheet.

STRMID 

Printing plate retouches on the left side ie Nos. 1, 7, 13, 19 and 25.

PLATE I - 1912 - 1936

PERF 13.8 x 13.9 COMB

#### 1925 PRINTING BLACK ON PALE OLIVE

#### **BOTTOM HALF OF SHEET**

There are no master plate fresh entries on this part of the sheet, but master plate retouches appear on stamps Nos. 38, 48 and 58.

SERMUD STRMOD BRMOD THMUD 

Printing plate retouches on the left side ie Nos. 31, 37, 43, 49 and 55.

#### Watermark: Mult Crown and CA

## (continued) PLATE I – 1912 - 1936

#### PERF 13.75 LINE

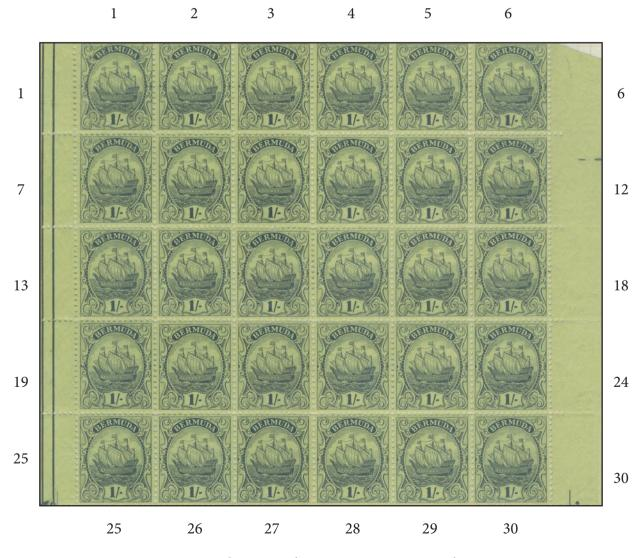
#### 1935 PRINTING BLACK ON BRIGHT YELLOW GREEN

#### TOP HALF OF SHEET

This shade first appeared around 1934 and shows the heavy gash in stamp No 28 which was visible from about 1930 onwards.

Master plate retouches No 5, 38, 48 and 58. No master plate varieties. Stamp No 23 is now also retouched across the top.

Largest recorded multiple of this shade



Printing plate retouches on Nos. 5, 38, 48, and 58.